

#### **GOVERNMENT OF KARNATAKA**

### **DEPARTMENT OF HEALTH & FAMILY WELFARE**

#### COVID-19

#### **MEDIA BULLETIN**

DATE: 08-04-2023

The first case of Corona Virus infection, which has caused a pandemic resulting in catastrophic health implications and human miseries throughout the globe, was detected in state on 08.03.2020. It was a case of international traveler returning to Bengaluru Urban.

A robust surveillance system with elaborate contingency plan is in place for limiting the spread of the disease.

In the fight against COVID-19 pandemic an effective intervention in the form of COVID vaccination has been implemented in Karnataka since January 16<sup>th</sup> 2021 as per Government of India operational guidelines.

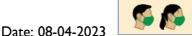
The state is addressing the ongoing challenge of COVID 19 through the 5 pillars of Management i.e., "Test- Track- Treat- Vaccinate and Adherence to COVID Appropriate Behaviour".

1	Today's Discharges	174
2	Total Discharges	4037506
3	Today's Tests Conducted	8899
4	Total Tests Conducted	70351941
5	Today's Positives	321
6	Total Active Cases	1743
7	Deaths Reported Today	0
8	Total Covid Deaths	40288
9	<b>Total Positive Cases</b>	4079579
10	Positivity Rate for the day	3.60%
11	Weekly Total Positivity Rate <sup>#</sup>	3.70%
12	Case Fatality Rate (CFR) for the day	0.00
13	Weekly Case Fatality Rate <sup>#</sup>	0.29%

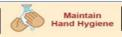
# From 02-04-2023 to 08-04-2023

		CUMU	CUMULATIVE					
SI. No	Intl Airport	No of Intl flights	No of passengers	Passenger tested	Result Recived	Positive Reports	Positive (Apr -2023)	Positive since 2020
1	Bengaluru	32	5263	116	84	0	2	3645
2	Managaluru	5	635	15	0	0	0	678

	Particulars	Cumulative
Α	Total Passengers screened at Air ports	2687733
В	Total Passengers tested at Airports	80120









COVID-19 Vaccination cove Source: CoWIN	N Portal district wise	
	Day 812 (till 3:30 PM)	Cumulative (16.01.2021 to 08.04.2023)
Achievement of HCW 1st dose	О	766654
Achievement of HCW 2nd dose	0	767122
Achievement of HCW Precaution Dose	O	545247
Achievement of FLW 1st dose	0	946409
Achievement of FLW 2nd dose	0	949624
Achievement of FLW Precaution Dose	0	610730
Achievement of 12-14 years 1st dose	6	2325214
Achievement of 12-14 years 2nd dose	10	2150751
Achievement of 15-17 years 1st dose	3	2816414
Achievement of 15-17 years 2nd dose	1	2719835
Achievement of 18-44 years 1st dose	1	29396726
Achievement of 18-44 years 2nd dose	3	29576370
Achievement of 44-59yrs 1st dose	3	11601253
Achievement of 44-59yrs 2nd dose	0	11776636
Achievement of above 60 years 1st dose	0	7321567
Achievement of above 60 years 2nd dose	O	7450857
Achievement of 18+ years Precaution Dose	2	6715905
Achievement of 60+ years Precaution Dose	0	3711327
Achievement of > 45 years 1st dose	3	18922820
Achievement of > 45 years 2nd dose	0	19227493
Total 1st dose administered	13	55174237
Total 2nd dose administered	14	55391195
Total Precaution Doses administered	2	11583209
Total Achievement	29	122148641
Severe AEFIs	О	2
Serious AEFIs	0	23

# **LABORATORY DATA**

Test	done	details	-07-04-2023


Date	Rapid Antigen Detection Test	RT PCR & Other methods	Total Test
Today	2588	6311	8899
Cumulative Total (For 2023 till today)	233816	387577	621393
Cumulative Total (For 2022)	3165442	9977684	13143126
Cumulative Total (For year 2021)	6954678	35436679	42391357
Cumulative Total (for year 2020)	3726803	10469262	14196065
Cumulative Total (Tilldate)	14080739	56271202	70351941

	G	enome Se	quencing C	OVID -19	Variants id	lentified	till date.			
SI.		March 20	21- Dec-2021	Jan-2022	2- Dec-2022	Jan	-Mar-2023	Grand Total		
No.	VoC/VoI	VOC reported	% contribution	VOC reported	% contributio	VOC reported	% contribution	VOC reported	% contribution	
1	Alpha	156	3.50%	-	-	-		156	0.78%	
2	Beta	8	0.20%	-	-	-		8	0.04%	
3	Delta & its Sublineages	4027	90.70%	599	4.02%			4626	23.42%	
4	Others (ETA/kappa/ pango)	184	4.10%	961	6.45%	115	26.86%	1260	6.38%	
5	Omicron of Which	66	1.50%	13319	89.50%	313	73.13%	13698	69.36%	
5a	BA 1.1.529	62	93.90.%	1809	13.58%	2	0.63%	1873	13.67%	
5b	BA1	4	6.10%	132	0.99%			136	0.99%	
5c	BA2	-		9904	74.53%	16	5.11%	9920	72.41%	
5d	BA3	-	-	19	0.14%			19	0.13%	
5e	BA4	-	-	102	0.76%	0		102	0.74%	
5F	BA5	-	-	1132	8.49%			1132	8.26%	
	(i) XBB			221	1.65%	295	94.24%	516	3.76%	
	Total	4441		14879		428		19748		

<sup>\*</sup>Data received from SSU.











## **Programmatic Updates**

### Mental Health Counselling Data (held on 07.04.2023)

No of patients counselled	Cumulative No of patients counselled
0	2808138

1	Karnataka has operationalised State Control Room & District Control Room for real time monitoring, address COWIN portal issues, AEFI queries and media scanning.
02	"Corona Watch" Mobile AP-P- can be downloaded from <a href="https://covid19.karnataka.gov.">https://covid19.karnataka.gov.</a> in In this app you can see
	the spots visited by Positive Patients up to 14 days Prior to testing Positive. Also, it shows the nearest First
	Respondent Hospitals and Helpline numbers.
03	During the COVID-19 lockdown period, for assisting public on fever, cold, cough & respiratory Problems
	a unique helpline Number 14410 called "Apthamitra" has been started by Government of Karnataka. 210 lines
	have been reserved for receiving calls of COVID-19.
04	To know the Result of the Covid test using SRF ID, please followthe link-
	https://www.covidwar.karnataka.gov.in/service1

Appeal to Public: Any individual who has been in personal contact with COVID-19 infected person must remain in Home Isolation irrespective of having any symptoms or not. Also, should self-notify if symptomatic to nearest Government Hospital or free call "Aptamitra" Helpline 14410. Follow COVID appropriate behavior such as maintain personal hygiene, wear mask covering both nose and mouth, use tissue paper/handkerchief while coughing or sneezing, frequently wash hands with soap and water or use hand sanitizer, maintain social distance and avoid attending mass social gatherings etc.,

All the Guidelines and Advisories are available at State Health and Family Welfare Department Website:

https://karunadu.karnataka.gov.in/hfw/kannada/Pages/covid-19.aspx

Govt. of Karnataka Official COVID-19 Information Website:

http://covid19.karnataka.gov.in

Date: 08-04-2023

### **COVID-19 Vaccination Program Information:**

						9		and the second	and the same of the same of	Company of the Company	Marie Control	accinati									
_					Cı	ımulat	ive till	08.04.	2023, 3:	30 PM	(Source	: Distric	t wise c	overage	in CoWI	N Portal)	1000				
	District	Achievem	ent Health C	are Worker	Achieven	ent Front Li	ne Worker		ent of 12-14 ears		ent of 15-17 ears		ent of 18-44 ears	Achievement	of 45+ years	Achievement of 18+ years	Achievement of 60+ years		Total Ad	chievement	
LNo.		1st Dose	2nd Dose	Precaution Dose	1st Dose	2nd Dose	Precaution Dose	1st Dose	2nd Dose	1st Dose	2nd Dose	1st Dose	2nd Dose	1st Dose	2nd Dose	Precaution Dose	Precaution Dose	1st Dose	2nd Dose	Precaution Dose	Total Doses Administered
1	ВВМР	210432	207280	99834	382052	373682	146787	297551	254721	361883	356131	5759141	5674115	2678563	2645494	848898	402742	9689622	9511423	1498261	20699306
2	Belagavi	44528	44845	38293	69155	69213	56500	188091	177662	232788	227724	2093258	2142166	1438683	1477869	408761	292400	4066503	4139479	795954	9001936
3	Mysore	40382	40875	27151	36042	36593	21804	109409	108266	135339	134858	1389161	1409772	1035511	1056072	509290	216950	2745844	2786436	775195	6307475
4	Bellary	22180	22599	20199	21523	21524	14633	126598	119998	157176	151503	1304893	1325520	749176	770578	404866	142773	2381546	2411722	582471	5375739
5	Tumkur	22971	23071	19934	20666	21978	14541	90168	81739	100682	97151	1077507	1079289	914909	928243	185985	113582	2226903	2231471	334042	4792416
6	Kalaburgi	23725	24007	14425	25978	26079	17282	120383	105082	151095	129137	1159555	1183568	658624	685824	154612	77833	2139360	2153697	264152	4557209
7	Vijayapura	16706	16991	12781	27566	27575	23902	100525	98473	118089	106921	1036558	1015798	640368	645098	253924	124411	1939812	1910856	415018	4265686
8	Dakshina Kannada	50266	48863	30221	14149	14562	12270	71765	67971	96011	95114	946338	955110	707647	712649	115692	89950	1886176	1894269	248133	4028578
9	Dharwad	22160	22259	19827	18317	18856	20101	74375	64792	84028	79647	902948	908848	567542	583076	186570	94079	1669370	1677478	320577	3667425
10	Hassan	17500	17788	14432	18297	18898	13927	51464	49004	60606	58282	734311	741692	610340	623356	239684	186420	1492518	1509020	454463	3456001
11	Bagalkot	18111	18325	14015	26216	26195	14267	81931	71988	93039	88739	841115	838744	538130	544685	148263	91863	1598542	1588676	268408	3455626
12	Mandya	15343	15590	14152	14442	15038	13655	54427	51484	60344	59909	691623	715261	633306	653055	254385	187866	1469485	1510337	470058	3449880
13	Raichur	14963	15297	13450	11493	11952	12244	86775	82066	82595	81068	874105	882356	465394	475558	206949	78311	1535325	1548297	310954	3394576
14	Bangalore Urban	35048	34254	21038	28908	30728	29192	56462	50752	62395	61672	950379	931884	388679	378101	231058	66281	1521871	1487391	347569	3356831
15	Chitradurga	13633	14283	14926	30005	29676	33502	60740	54835	75408	73273	701029	706883	541264	549511	166037	134435	1422079	1428461	348900	3199440
16	Shimoga	23172	22800	14411	18198	18050	9741	58274	49861	72266	70071	736038	731621	555691	562897	166950	81252	1463639	1455300	272354	3191293
17	Bidar	13603	13864	11780	22583	22960	16999	73134	67095	87232	85291	739640	764312	487462	510320	117480	79173	1423654	1463842	225432	3112928
18	Davanagere	15959	15944	11748	15943	16331	8424	54102	53396	79832	79130	697429	705373	519648	532566	198552	103088	1382913	1402740	321812	3107465
19	Kolar	14830	15157	13878	17451	18127	19243	55059	51971	76044	72652	721707	750053	452199	470947	204214	130735	1337290	1378907	368070	3084267
20	Haveri	9738	9896	8819	9053	9505	8477	59515	59135	76739	73329	727793	730010	460341	471159	128549	77299	1343179	1353034	223144	2919357
21	Koppal	10231	10364	11131	12269	12634	12547	67181	66480	84049	82476	626507	621332	355389	366640	213341	90153	1155626	1159926	327172	2642724
22	Uttar Kannada	15452	15548	13495	11067	11394	9333	44645	44058	57304	56262	575223	578275	472861	482341	131428	95681	1176552	1187878	249937	2614367
23	Udupi	24295	24330	19030	7315	7576	6916	35901	35876	49362	48965	510660	506901	463478	463261	146958	149997	1091011	1086909	322901	2500821
24	Chikkaballapur	9716	9921	9147	10770	11066	8874	44788	43144	59063	58221	546842	546750	417652	425497	200090	95205	1088831	1094599	313316	2496746
25	Yadgir	6255	6430	6433	17768	17816	12801	63198	52338	63322	58143	529629	547831	290156	306072	184143	59924	970328	988630	263301	2222259
26	Bangalore Rural	11354	11622	10572	17601	18591	16418	39917	37791	41387	40120	513249	553637	297419	298342	165774	54409	920927	960103	247173	2128203
27	Ramanagara	9262	9593	9106	12908	13422	13476	34080	31281	40087	38895	450501	463213	357906	365748	140828	121132	904744	922152	284542	2111438
28	Chikamagalur	10132	10319	8757	7874	8249	4976	33889	33572	42414	42261	423084	435203	379090	383993	131137	76231	896483	913597	221101	2031181
29	Gadag	10371	10528	9201	8980	9233	7034	41930	38755	59185	57720	487443	480970	313461	317798	89456	62202	921370	915004	167893	2004267
30	Chamarajanagar	7992	8112	7255	7017	7222	6481	30428	28833	32327	31756	427974	419891	351596	357697	114833	93019	857334	853511	221588	1932433
31	Kodagu	6344	6367	5806	4803	4899	4383	18509	18332	24323	23414	221086	229992	180335	183046	67198	41931	455400	466050	119318	1040768
	Total	766654	767122	545247	946409	949624	610730	2325214	2150751	2816414	2719835	29396726	29576370	18922820	19227493	6715905	3711327	55174237	55391195	11583209	122148641











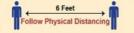


D	istrictwi	se Abstra	ct of CC	)VID-19

SI. No	District Name	Today's Positives	Total Positives	Today's Discharges	Total Discharges	Total Active Cases	Today's Reported Covid Deaths	Total Covid Deaths	Death due to Non-Covid reasons
1	Bagalakote	0	41238	0	40857	12	0	369	0
2	Ballari	15	117632	17	115776	65	0	1789	2
3	Belagavi	19	101870	0	100840	22	0	1006	2
4	Bengaluru Rural	12	80470	0	79532	25	0	913	0
5	Bengaluru urban	162	1881358	108	1863329	1033	0	16995	1
6	Bidar	3	30092	0	29659	9	0	420	4
7	Chamarajanagara	0	44406	0	43852	15	0	528	11
8	Chikkaballapura	0	56219	1	55752	4	0	462	1
9	Chikkamagaluru	2	58194	0	57755	32	0	407	0
10	Chitradurga	3	46670	0	46415	13	0	242	0
11	Dakshina Kannada	2	137255	0	135374	19	0	1852	10
12	Davanagere	9	58270	6	57596	45	0	629	0
13	Dharwada	6	86470	5	85039	12	0	1412	7
14	Gadag	0	30711	0	30365	7	0	339	0
15	Hassana	2	145930	4	144602	17	0	1309	2
16	Haveri	1	27270	2	26589	6	0	675	0
17	Kalaburagi	15	77858	10	76908	57	0	893	0
18	Kodagu	3	50922	0	50560	7	0	354	1
19	Kolara	3	64338	6	63666	5	0	667	0
20	Koppala	0	41602	0	41055	2	0	545	0
21	Mandya	1	102491	0	101773	6	0	712	0
22	Mysuru	6	234237	4	231623	39	0	2575	0
23	Raichuru	3	46383	1	45994	20	0	369	0
24	Ramanagara	0	31340	0	30989	2	0	349	0
25	Shivamogga	50	85493	0	84110	233	0	1149	1
26	Tumakuru	1	160889	0	159662	4	0	1223	0
27	Udupi	1	96479	1	95920	9	0	550	0
28	Uttara Kannada	1	72158	5	71326	13	0	819	0
29	Vijayapura	1	41270	4	40738	10	0	522	0
30	Yadagiri	0	30028	0	29817	0	0	211	0
31	Others*	0	36	0	33	0	0	3	0
	Total	321	4079579	174	4037506	1743	0	40288	42

Date: 08-04-2023









## Annexure - I

Today's Discharges			
SI. No District Name Total Patient Number*			
1	Bagalakote	0	0
2	Ballari	17	4133970 4134232 4134244 4134257 4134447 4134464 4134473 4134475 4134482
			4134494 4134500 4134522 4134528 4134531 4134533 4134534 4134584
3	Belagavi	0	0
4	Bengaluru Rural	0	0
5	Bengaluru Urban	108	4133773 4133286 4133297 4133330 4133331 4133337 4133342 4133348 4133352
			4133353 4133355 4133377 4133455 4133460 4133470 4133507 4133580 4133590 4133602 4133605 4133609 4133611 4133615 4133630 4133638
			4133752 4133762 4133766 4133784 4133309 4134033 4133315 4134210
			4134222 4134224 4134226 4134234 4134241 4134250 4134252 4134269
			4134276 4134277 4134278 4134280 4134283 4134289 4134299
			4134091 4134094 4134096 4134097 4134106 4134108 4134109 4134123 4134128 4134134 4134156 4134166 4134060 4134061 4134065 4134066
			4134128 4134134 4134156 4134166 4134060 4134061 4134065 4134066 4134067 4134075 4134083 4134090 4134294 4134317 4134351 4134355
			4134363 4134396 4134578 4134586 4134270 4134273 4133364 4134318
			4134319 4133568 4134159 4133335 4133396 4133570 4133816 4133829
			4133850 4133872 4134027 4134073 4134078 4134079 4134125 4134131
			4134147 4134162 4134168 4134200 4134203 4134272 4134286 4134288 4134303 4133748 4134965
6	Bidar	0	0
7	Chamarajanagara	0	0
8	Chikkaballapura	1	4133882
9	Chikkamagaluru	0	0
10	Chitradurga	0	0
11	DakshinaKannada	0	0
12	Davanagere	6	4134450 4134462 4134466 4134496 4134435 4134448
13	Dharwada	5	4135006 4135449 4135460 4135467 4135892
14	Gadag	0	0
15	Hassana	4	4134442 4134444 4134453 4134461
16	Haveri	2	4134104 4134872
17	Kalaburagi	10	4133634 4134254 4134266 4134116 4134340 4134498 4134568 4134570 4134571 4134357
18	Kodagu	0	0
19	Kolara	6	4135126 4135130 4135139 4135145 4135154 4135174
20	Koppala	0	0
21	Mandya	0	0
22	Mysuru	4	4134381 4134394 4134402 4134403
23	Raichuru	1	4134905
24	Ramanagara	0	0
25	Shivamogga	0	0
26	Tumakuru	0	0
27	Udupi	1	4134487
28	Uttara Kannada	5	4135472 4135477 4135491 4135496 4135498
29	Vijayapura	4	4133236 4134253 4134372 4134240
30	Yadagiri	0	
Total 174			
* Putterly and a service of the Picter			

<sup>\*</sup> Patient numbers are State P Code

## Annexure – 2

No COVID-19 Death reported today.



